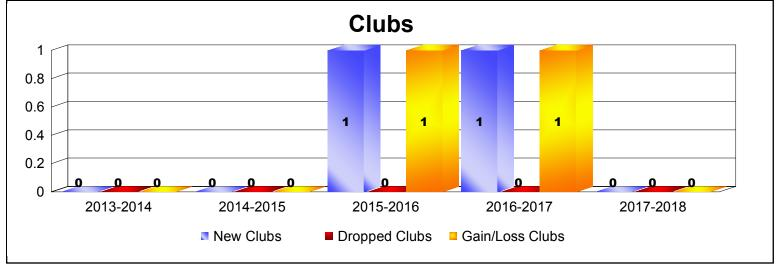
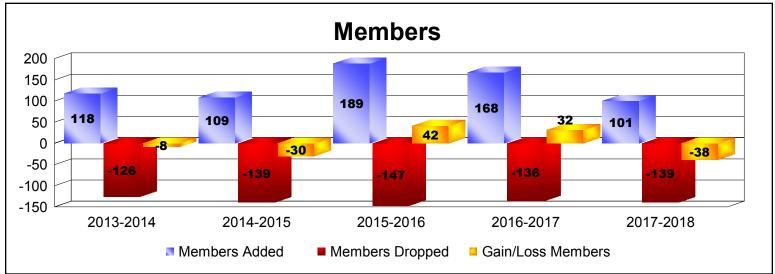
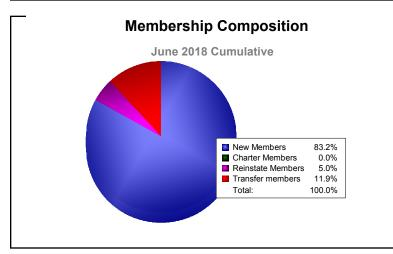
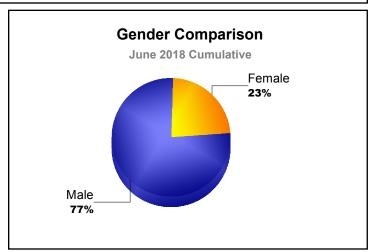
District 103NIE As of June 2018 Cumulative

Year	New Clubs	Dropped Clubs	Gain/ Loss Clubs	New Members	Charter Members	Reinstate Members	Transfer Members	Total Member Added	Total Members Dropped	Gain/ Loss Members
2013-2014	0	0	0	108	0	2	8	118	-126	-8
2014-2015	0	0	0	90	0	10	9	109	-139	-30
2015-2016	1	0	1	143	22	6	18	189	-147	42
2016-2017	1	0	1	130	21	5	12	168	-136	32
2017-2018	0	0	0	84	0	5	12	101	-139	-38
Average	0	0	0	111	9	6	12	137	-137	0









MBR0065 Page 1 of 1 8/27/2018 9:22:07AM